Minnesota Governor's Council on Developmental Disabilities Business Results

Federal Fiscal Year 2020 (October 1, 2019 - September 30, 2020)

#### **EXECUTIVE SUMMARY**

As part of its focus on continuous quality improvement and alignment to the Baldrige Criteria, the Minnesota Governor's Council on Developmental Disabilities has produced a set of Business Results since the early 2000s. It should be noted that the pandemic did affect some performance results.

1. Most customer focus results continue to be moving in a favorable direction:

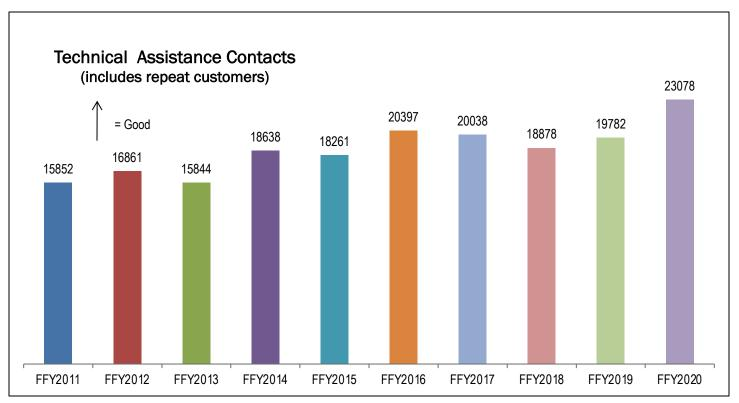
- Customer contacts increased during FFY 2020.
- Compliments also increased and primarily centered around the Partners in Policymaking program.
- The greatest customer reach is through online products and services. Over 3 million documents were downloaded in FFY 2020 and over 64,000 videos were viewed. Dissemination of print publications continues to decline to approximately 1,100.
- Social media users also increased to over 630,000 while the two Apps had over 13,000 combined downloads.
- Training conference attendance was down to 1069 during this past year.

2. The 25% matching funds goal has been exceeded every year in the financial and market results area.

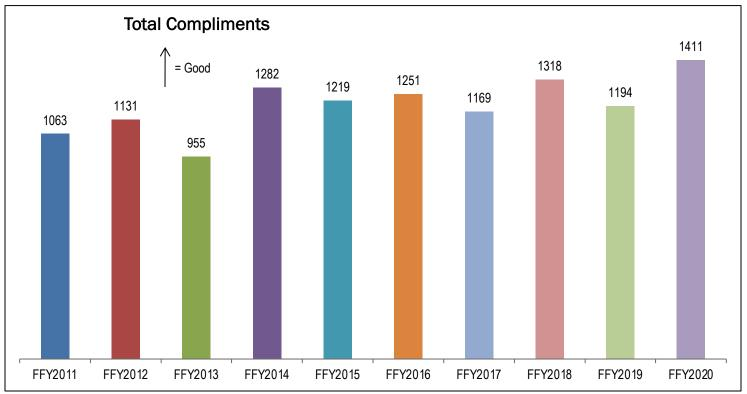
3. Human resource results focus on council member and staff training, which has successfully averaged over 500 hours annually for the past 10 years. The number of training hours declined to 420 in 2020 due to the pandemic and cancellation of meetings.

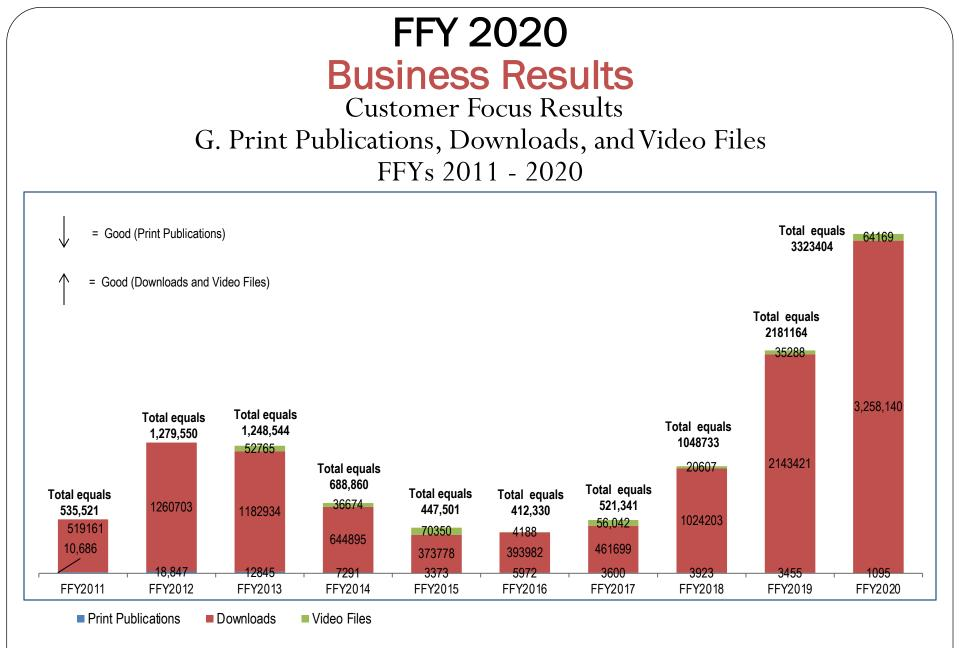
4. The federal outcomes of independence, productivity, self-determination, integration and inclusion were measured pre and post training activities. The gain ranged from 0.3 to 1.1 (on a 5- point scale) while knowledge, usefulness and quality of training averaged 4.7 on a 5-point scale.

Customer Focus Results A. Technical Assistance Contacts FFYs 2011 - 2020



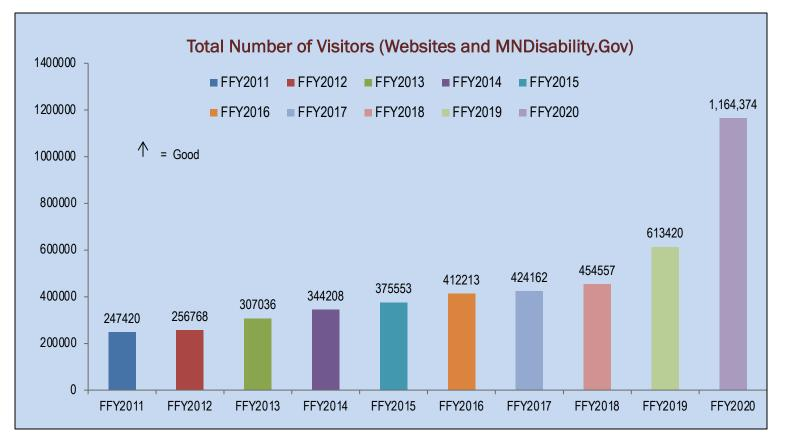
Customer Focus Results B. Total Compliments (mail/email) Technical assistance; timeliness; and presentations, products/services, and Partners in Policymaking FFYs 2011 - 2020



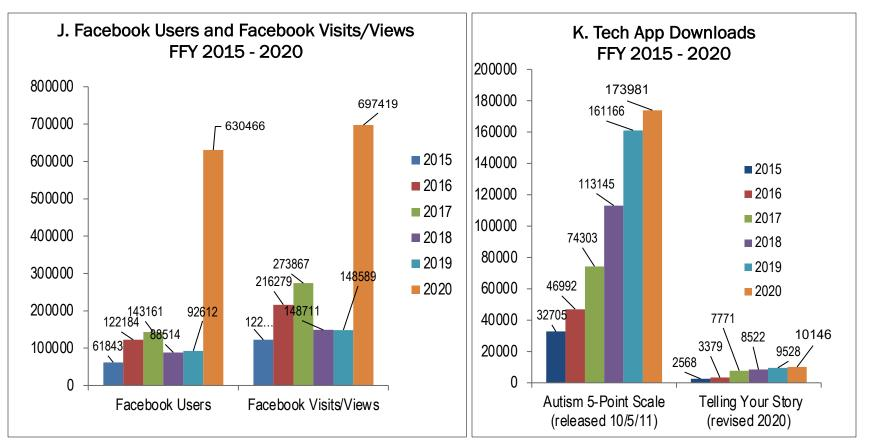


FFY 2013: Video files added FFYs 2014 and 2015: Decrease in downloads due to IT infrastructure changes; some IP addresses dropped.

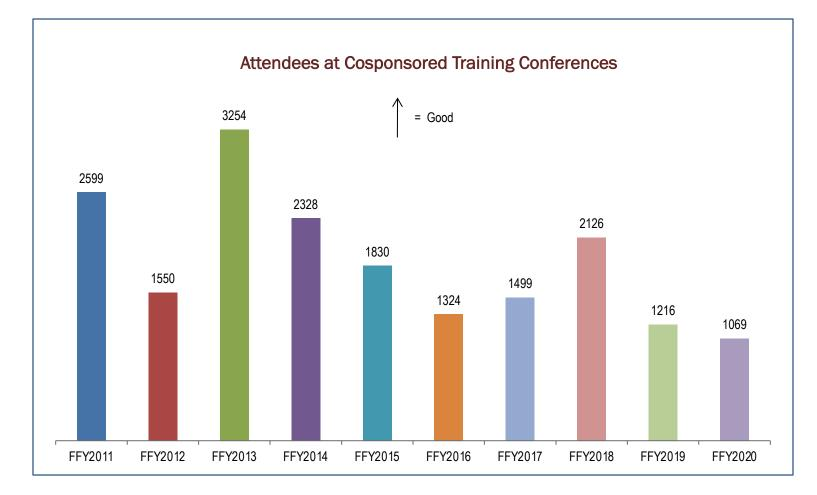
Customer Focus Results H. Online Visits (Websites) FFYs 2011 – 2020

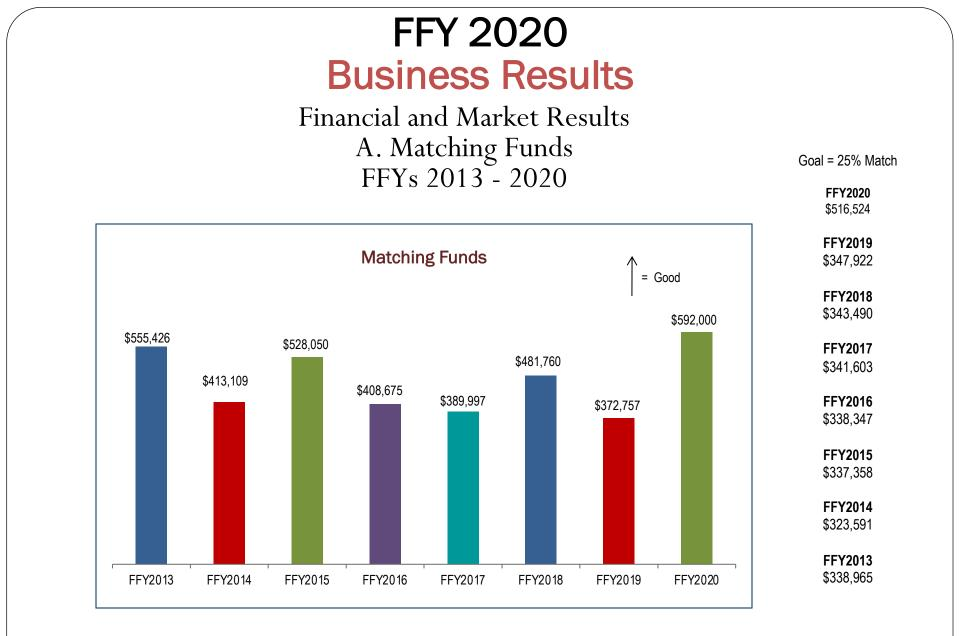


Customer Focus Results J. Facebook Users and Facebook Visits/Views K. Tech App Downloads



Customer Focus Results N. Cosponsored Training Conferences - Attendees FFYs 2011 - 2020



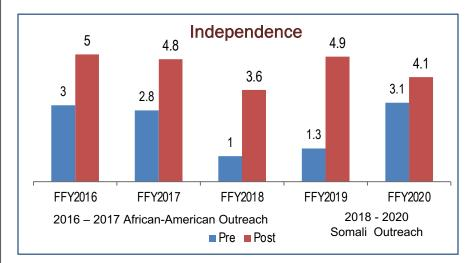


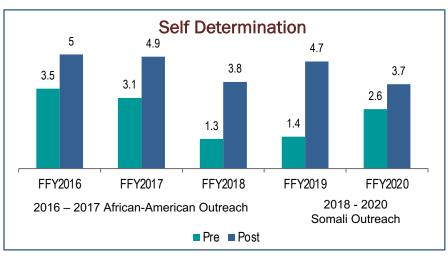
Human Resource Results A. Training Hours – Council Members and Staff FFYs 2011 - 2020

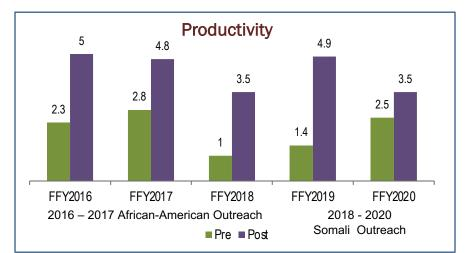


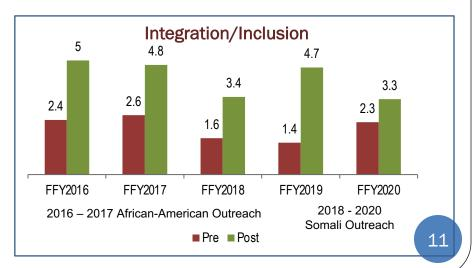
Supplier / Partner Results

A. African American and Somali Outreach Pre-Post IPSII (scale of 1 - 5; 5 = highest) Levels and Trends FFYs 2016 – 2020

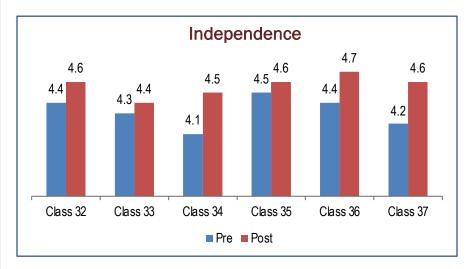





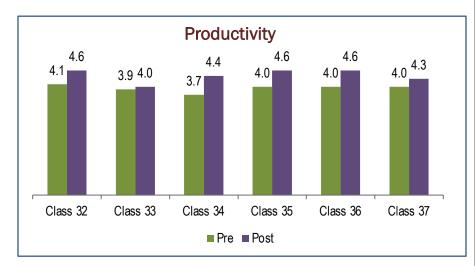


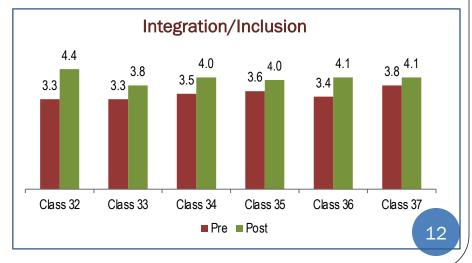


Supplier / Partner Results B. Partners in Policymaking® Pre-Post IPSII (scale of 1 – 5; 5 = highest) Levels and Trends (Classes 32 – 37) FFYs 2014-2020

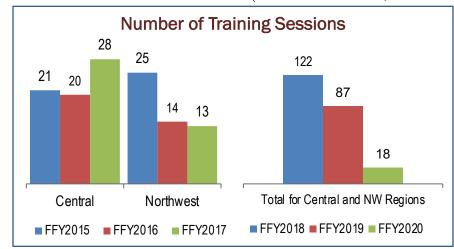


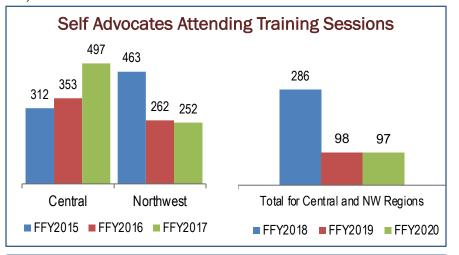




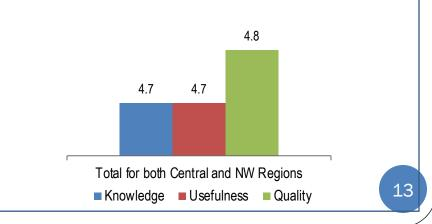


Supplier/Partner Results C. Self Advocacy – SAM Central and NW Regions Training Sessions and Attendees, Evaluation Results (scale of 1 - 5; 5 = highest) FFYs 2015 - 2020

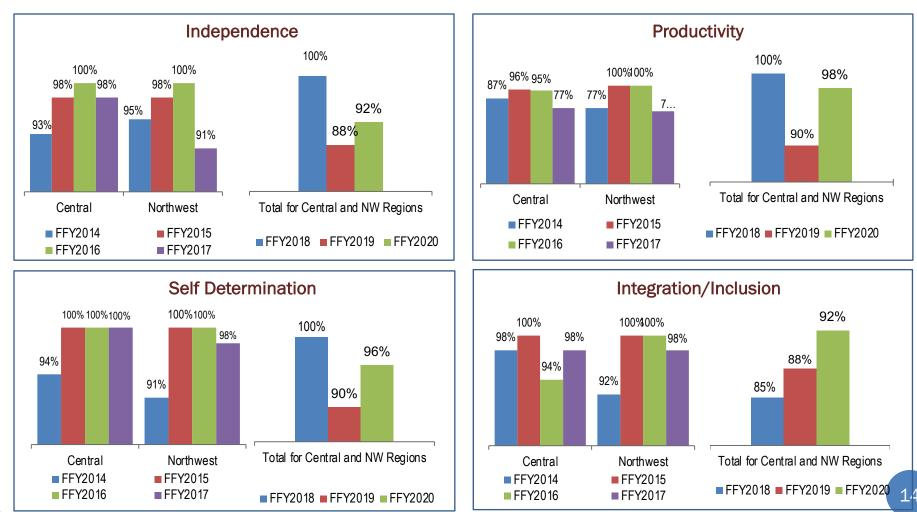




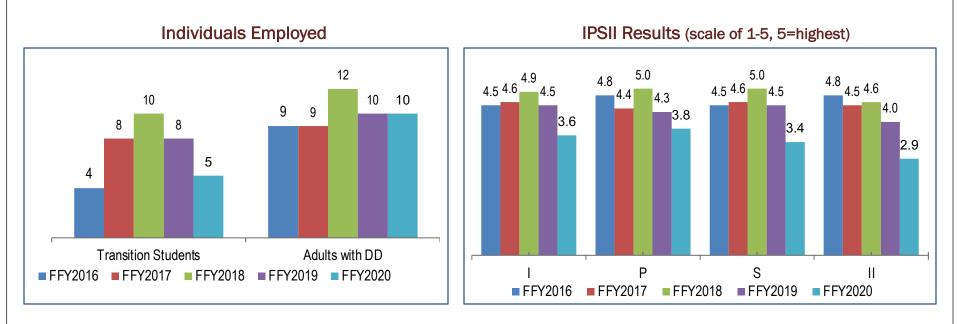
Training Session Evaluation Results FFY 2020



Supplier/Partner Results D. Self Advocacy – SAM Central and NW Regions IPSII Results (% = Yes) FFYs 2014 - 2020



Supplier/Partner Results G. Individuals Employed, and IPSII Results (scale of 1 - 5, 5 = highest) FFY 2016-2020



#### Governor's Council on Developmental Disabilities Minnesota Department of Administration

370 Centennial Office Building 658 Cedar Street Saint Paul, Minnesota 55155

> www.mn.gov/mnddc www.mn.gov/mnddc/pipm

Alternative formats are available upon request. Please contact the Council office:

- Call: 651.296.4018
- MN Relay Service: 800.627.3529 or 711
- Fax: 651.297.7200

Toll Free: 877.348.0505 Email: admin.dd@state.mn.us Reduce, Reuse, Recycle